# **MOLECULAR ECOLOGY**

Molecular Ecology (2013) 22, 5487-5502

### INVITED REVIEWS AND SYNTHESES Speciation in fishes

#### GIACOMO BERNARDI

Department of Ecology and Evolutionary Biology, University of California Santa Cruz, 100 Shaffer Road, Santa Cruz, CA 95076, USA

#### Abstract

The field of speciation has seen much renewed interest in the past few years, with theoretical and empirical advances that have moved it from a descriptive field to a predictive and testable one. The goal of this review is to provide a general background on research on speciation as it pertains to fishes. Three major components to the question are first discussed: the spatial, ecological and sexual factors that influence speciation mechanisms. We then move to the latest developments in the field of speciation genomics. Affordable and rapidly available, massively parallel sequencing data allow speciation studies to converge into a single comprehensive line of investigation, where the focus has shifted to the search for speciation genes and genomic islands of speciation. We argue that fish present a very diverse array of scenarios, making them an ideal model to study speciation processes.

Keywords: ecological genetics, evolutionary theory, fish, speciation

Received 14 May 2013; revision received 8 August 2013; accepted 14 August 2013

In the past two decades the field of speciation has seen a renewed interest with major theoretical and empirical advances (Rice & Hostert 1993; Howard & Berlocher 1998), accompanied by the publication of seminal books that placed the field within a strong theoretical framework (Coyne & Orr 2004; Dieckman et al. 2004; Gravilets 2004; Price 2007; Nosil 2012). Molecular approaches applied to aquatic organisms have traditionally lagged behind their terrestrial counterparts, and this also applies to the field of speciation. In a few cases, however, fishes have been at the forefront of speciation studies. Examples of parallel divergence of sympatric sticklebacks and runaway antagonistic sexual selection in cichlids, which will be discussed later, come to mind (Rundle & Schluter 2004; Parnell & Streelman 2013). The goal of this study is to review the state of knowledge of speciation in fishes and synthesize its idiosyncrasies and breakthroughs.

As there are numerous definitions, a treatment on species concepts goes beyond the scope of this review (De Queiroz 1998; Richards 2010; Hausdorf 2011; Carstens *et al.* 2013). Early species concepts mostly

Correspondence: Giacomo Bernardi, Fax: 831 459 3383; E-mail: bernardi@ucsc.edu influenced by Mayr's biological species concept (BSC) assumed some level of reproductive isolation (Mayr 1942). This concept, however, is clearly insufficient even for some simple cases, such as asexual and unisexual species, but also cannot accommodate for the fundamental and growing evidence of speciation in the absence of breeding barriers (Coyne & Orr 2004). Hausdorf (2013) argues that defining species as units that reach fitness maxima, and where any exchange would lower their fitness, encompass most situations and may tend towards a universal species concept. Importantly, many studies that will be mentioned in this review are more concerned by the speciation mechanisms rather than the end product of the species. So for all practical purposes, we will be using Hausdorf's species concept (Hausdorf 2011) as it will suffice for our discussion.

Understanding how divergence emerges, which is the study of speciation, is a question that has been approached in fishes using three different angles. One approach considers the spatial and geographical component of speciation, another tack has focused on the ecological component of speciation, and a third has mostly considered the sexual part of the equation. These three approaches do intersect, at times rather significantly, but for clarity's sake, we will distinguish them here. All three aspects of speciation are rooted in traditional studies and are entering the realm of genomics, making a review of the material timely. Thus, this study, which is constrained by its size, will limit itself by first providing a general background on fish, their taxonomy and genomics, then will describe the history of the three approaches to the study of speciation and their latest developments, and will conclude by trying to bring them together for a comprehensive view of the question.

#### What are fishes?—general background

Fish are a paraphyletic group of vertebrates that have evolved for the past 500 My and comprise approximately 30 000 species (Nelson 2006). Similarly to other groups of organisms, fish species diversification is not particularly related to the age of the group (Rabosky et al. 2012). Fish include the agnathans (jawless fishes: hagfish and lampreys, with about 70 species) and the gnathostomes, which are jawed vertebrates that comprise the chondrichthyans (cartilaginous fishes: chimaeras, sharks and rays, with about 1000 species), the actinopterygians (ray-finned fishes, with more than 25 000 species) and the sarcopterygians (lobe-finned fishes: lungfishes and coelacanths, 11 species) that are closely related to tetrapods (Nelson 2006). While 2.8% of the earth's water is fresh and 2.7909% is not usable by fish, approximately 35% of fish species are found in freshwater. Therefore, freshwater habitats are about 10 000 times more speciose than marine ones, although this may be more a reflection of an ancient marine extinction rather than an actual mechanistic cause (Vega & Wiens 2012). The centre of marine fish diversity is the coral triangle, an area bound by the Philippines, Indonesia and Papua New Guinea, where the highest diversity of marine reef fishes is found, with approximately 2500-4000 species, mostly belonging to the order Perciformes (Carpenter & Springer 2005; Allen 2008; Allen & Erdmann 2012). The centre of freshwater fish diversity is the Amazon Basin, with approximately 2600 species, mostly belonging to the superorder Ostariophysi (catfish, piranhas; Albert & Reis 2011; Chen et al. 2013). Most fishes are oviparous, and females produce eggs, which are either released in the water (broadcast spawners) or laid on a surface (benthic spawners; Helfman et al. 2009). In marine fishes, eggs (for broadcast spawners) or larvae (for benthic spawners) move with currents and disperse during a pelagic phase, which typically lasts from a few days to several weeks (pelagic larval duration or PLD; Leis 1991), as opposed to freshwater systems where most species do not have pelagic eggs (Kunz-Ramsey 2008). Parental care, generally in the form of male guarding, is common in fishes (Gross & Sargent 1985). A few species of marine fishes lack a pelagic larval stage (apelagic fishes), by either brooding

their offspring (surfperches, Embiotocidae), mouthbrooding (Banggai cardinalfish, Pterapogon kauderni) or guarding their babies (some damselfishes, Acanthochromis polyacanthus, Altrichthys azurelineatus, A. curatus; Bernardi 2011). The genetic effects of such different life histories also have a strong influence on the population structure of these species (Doherty et al. 1995). Fishes mature at very small sizes (<1 cm, Paedocypris progenetica, Trimmatom nanus and Schindleria brevipinguis) or very large ones (whale shark, Rhincodon typus, about 10 m), and their lifespan varies between <1 year (annual killifishes, e.g. Cynolebias, Notobranchius) to more than 150 years (e.g. rockfishes of the genus Sebastes). Taken together, these characteristics result in variations in mutation rates and are to be considered when estimating divergence and coalescence times.

#### Fish genomics

Vertebrate genomes have undergone an early duplication (1R) that was followed by a secondary duplication (2R; Ohno 1970). In ray-finned fishes, a third round of duplication, termed 'fish-specific genome duplication' (FSGD, 3R), occurred (Ohno 1970; Taylor et al. 2003; Meyer & Van de Peer 2005; Steinke et al. 2006; Kuraku & Meyer 2010). Further duplication events may have happened in additional lineages, most notably in salmonids where a recent (50-100 Mya) duplication is well documented (Allendorf & Thorgaard 1984; Koop & Davidson 2008). In general, fish DNA base composition is relatively homogeneous along the genome, resulting in symmetrical peaks in denaturation curves and caesium chloride (CsCl) ultracentrifugation gradients (Bernardi & Bernardi 1990; Bucciarelli et al. 2002), which also translates in weak banding patterns in fish chromosomes (Medrano et al. 1988). The size range of fish genomes, a value known for more than 40 years (Hinegardner & Rosen 1972), varies widely from the smallest size in some puffers (390 Mb, about one-eighth of the human genome) to more than 300 times that size in Protopterus aethiopicus (marbled lungfish, 130 000 Mb, about 40 times the human genome; Metcalfe et al. 2012). The difference in size is reflected by a large difference in repeated sequences and transposable elements (Pizon et al. 1984), which in turn prompted the early sequencing of the genome of puffers Takifugu rubripes and Tetraodon fluviatilis (Brenner et al. 1993; Jaillon et al. 2004). A number of additional fish genomes were sequenced in succession, including zebrafish, medaka, stickleback and tilapia (Colosimo et al. 2005; Kasahara et al. 2007; Guyon et al. 2012; Howe et al. 2013). Many fish genomes are currently being sequenced, with an additional several hundreds being targeted in the near future (Bernardi et al. 2012a,b). Besides the sequencing of entire genomes, scanning approaches that give a comprehensive picture of the salient characteristics of a genome, such as restriction site-associated DNA (RAD) sequencing, have been applied to fishes, in particular to sticklebacks, salmonids and whitefish (Hohenlohe *et al.* 2010a; Gagnaire *et al.* 2012a,b; Limborg *et al.* 2012).

#### Spatial component

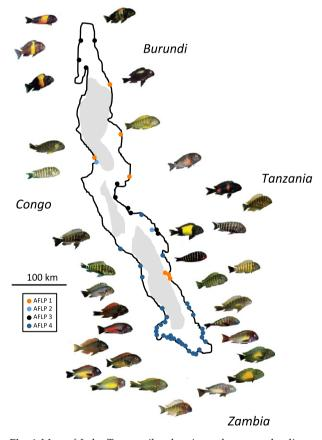
In its early days, the field of speciation was greatly influenced by the search for allopatric situations that would produce the genetic divergence necessary for reproductive isolation (Mayr 1942). Indeed, the description of trans-isthmian geminate fish species in Panama was a key step towards understanding allopatric speciation processes (Jordan 1908). To this day, geminate species are used to calibrate molecular clocks (Bermingham et al. 1997; Donaldson & Wilson 1999; Marko 2002; Domingues et al. 2005; Lessios 2008). Biogeographical data, where species distributions yield some insight into the speciation process, have been used since the allozyme era (Stepien et al. 1994), soon followed by studies based on mtDNA markers (Avise 1992; Grant & Bowen 1998; Bowen et al. 2001). Yet, biogeographical data based on species-level approaches can only give a very coarse idea of the speciation process. These approaches were, in turn, replaced by within-species-level studies, the realm of phylogeography (Avise 2000). An entire field of investigation started and is still active, where an explicit geographical component is combined with genetic data to identify the potential for abiotic factors to play a role in various biotic processes, including speciation (Rocha & Bowen 2008; Puritz et al. 2012; Andrew et al. 2013). For marine fishes, biogeographical boundaries were seen as the potential nexus of population genetic discontinuities (Dawson 2001; von der Heyden et al. 2011), be it the large expanse of open water between the western and eastern Pacific Ocean (Lessios & Robertson 2009), the somewhat permeable southern tip of the Baja California Peninsula (Present 1987; Terry et al. 2000; Huang & Bernardi 2001; Bernardi et al. 2003; Schinske et al. 2010), the stretched Hawaiian Archipelago (Ramon et al. 2008; Craig et al. 2010; Eble et al. 2011), the Mona Passage in the Caribbean Sea (Shulman & Bermingham 1995; Taylor & Hellberg 2006) or the complex Indo-West Pacific (Messmer et al. 2005; Drew & Barber 2012; Gaither & Rocha 2013). Physical boundaries that limit gene flow are mostly absent in marine systems, and an interplay between dispersal capabilities, via long PLDs, and oceanic currents was suggested as the main cause for incipient speciation and the subject of further research (Weersing & Toonen 2009; White et al. 2010; Faurby & Barber 2012). Several studies specifically investigated the relationship between PLD and

gene flow with mixed results (Waples 1987; Doherty *et al.* 1995; Shulman & Bermingham 1995; Riginos & Victor 2001). However, the lack of a simple correlation between PLD and gene flow was attributed, at least in part, to theoretical and technical limitations (Weersing & Toonen 2009; Faurby & Barber 2012).

The next step was to better assess and understand the role of larval movement in marine fishes. The unexpected discovery of high levels of self-recruitment in coral reef fishes in the late 1990s (Jones et al. 1999; Swearer et al. 1999) prompted the use of microsatellites and paternity analyses to identify the path of individual fish larvae (Jones et al. 2005; Almany et al. 2007; Saenz-Agudelo et al. 2009; Bernardi et al. 2012a,b; Berumen et al. 2012; Harrison et al. 2012). These studies showed, for the first time, that coral reef fish larvae may not travel far from their natal grounds, resulting in great potential for reduced gene flow, philopatry and local adaptation. These results ultimately reconciled the apparent paradox between the lack of physical barrier in the ocean, theoretically preventing allopatric speciation, and high species diversity in coral reefs. Reduced gene flow and assortative mating, evoked to explain the population structure of Acanthochromis polyacanthus, an apelagic damselfish, were also consistent with these results (Planes & Doherty 1997; Planes et al. 2001; Van Herwerden & Doherty 2006).

In general, freshwater bodies tend to be relatively small, thus providing limited possibility for spatial differentiation, diversity of ecological niches and ultimately speciation. Indeed, a quest to find allopatric isolation within a body of water was not as developed in freshwater systems for two main reasons (Puebla 2009). First, the larvae of freshwater fishes tend, in general, not to be transported over long distances by currents, because most freshwater species do not have dispersive larvae. Second, it is rare to find semi-permeable boundaries in freshwater systems. Nevertheless, when possible and relevant, this question has been investigated. For example, glacial cycles in North America created pockets of allopatry that produced large numbers of freshwater fish species and were characterized as 'speciation pumps' (April et al. 2013a,b). Another classic example is the rise and fall over geological times of the water level in Lake Tanganyika that resulted in almost complete physical separation of smaller bodies of water within the lake, eventually leading to allopatric genetic divergence for populations of cichlids trapped in those isolated pools. These were later rejoined when water levels rose again, the secondary contact completing the speciation process (Sturmbauer & Meyer 1992). This was shown in both rock-dwelling and open-water cichlids, including the spectacular case of the rock-dwelling Tropheus using amplified fragment

length polymorphism (AFLP) data, where allopatric situations due to water level fluctuations resulted in more than 100 populations and sister species (Egger et al. 2007; Fig. 1). Similarly, allopatric situations emerged due to the high flow of large rivers, such as the Amazon or the Congo, which are essentially impassable for most fishes, and are just as effective a barrier to gene flow as a hard physical boundary (Albert & Crampton 2010; Lundberg et al. 2010; Markert et al. 2010). Indeed, the Amazon outflow on the coast of Brazil is so powerful that it also greatly influences speciation in marine species (Rocha 2003). For freshwater fishes, where river drainages provide physical boundaries, the focus shifted to the historical component of freshwater drainages that over time shifted their locations or resulted in captures (Burridge et al. 2006). In Africa, for example, plate tilting was shown to play an essential role in river captures resulting in fish speciation (Giddelo 2002; Hermann et al. 2011; Koblmüller et al. 2012; Musilová et al.



**Fig. 1** Map of Lake Tanganyika showing colour morphs diversity of cichlids in the genus *Tropheus*. Deep-water basins of the lake are represented with grey shading. The dots marking sampling sites were colour-coded to show the distribution of the four major AFLP clades. Note the genetic divergence as it relates to allopatric distribution at low-water levels. Redrawn from Egger *et al.* (2007).

2013). In North America, the freshwater darters (genus *Percina*) are a case in point, where allopatric speciation resulted in more than 50 species among river systems found on the eastern continental divide of the United States (Near *et al.* 2011).

While geographical isolation, in itself, does eventually result in speciation, the mechanisms of reproductive isolation do not follow a single mode. The simplest one, at the mechanistic level, is drift, where in due time markers become fixed by chance alone (n or 4n generations in populations of n individuals, for mitochondrial and nuclear markers, respectively; Avise 2004). In this case, for accurate estimation of drift, markers must be neutral. Yet, more complex and realistic scenarios involve situations where assortative mating, reduced gene flow and local adaptation, which are in direct violation of Hardy-Weinberg equilibrium requirements, all play an important role in creating reproductive barriers (Puebla et al. 2012). For example, in livebearing fishes of the genus Poecilia, independent invasion of extreme habitats (sulphide springs) repeatedly resulted in local adaptation leading to speciation (Tobler et al. 2011; Kelley et al. 2012; Plath et al. 2013). In general, these situations are much more complex to assess genetically, and the power of few mitochondrial, or nuclear loci, is usually insufficient (thus, the prevalence of neutral studies in the literature). The use of thousands of single nucleotide polymorphisms (SNPs), once difficult to obtain, has recently become reachable with the advent of massively parallel sequencing (MPS) and has efficiently been used in both marine and freshwater systems (Hohenlohe et al. 2010a; Seeb et al. 2011; Puritz et al. 2012). In sticklebacks,

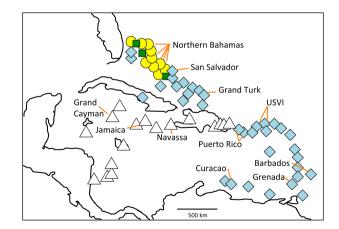


Fig. 2 Distribution of the yellow (circles), blue (diamonds) and white (triangles) forms of the reef goby *Elacatinus evelynae* across the Bahamas and Caribbean Sea. Green squares indicate localities where both blue and yellow forms have been reported. The 17 localities that were sampled by Taylor & Hellberg (2003) are indicated with orange lines. Redrawn from Taylor & Hellberg (2003).

isolation of populations during the last glaciations and evidence of local adaptation have both been shown using RAD sequencing (Hohenlohe *et al.* 2010a,b).

#### **Ecological component**

Early work on the ecological component of speciation in fishes focused on feeding competition, resource partitioning and character displacement (Fryer & Iles 1972). The ecological guild of marine surfperches (Embiotocidae) in California, for example, was described as a small flock with partitioned resources (Ebeling & Laur 1986). In some cases, such as the separation of the closely related black surfperch, Embiotoca jacksoni and striped surfperch, E. lateralis, morphological differences in the feeding apparatus (the musculature of the pharyngeal jaws) allowed winnowing (sorting food within the mouth; E. jacksoni), or not (E. lateralis), resulting in competition disequilibrium (Drucker & Jensen 1991). It is within this context that studies on feeding specialization and fish species flocks were set. Species flocks have been studied in few marine systems, such as the rockfishes in California (genus Sebastes), the notothens in the Antarctic, the South African clinids and the New Zealand triplefins (Johns & Avise 1998; Alesandrini & Bernardi 1999; Hickey et al. 2009; von der Heyden et al. 2011; Janko et al. 2011). In contrast, literature on freshwater systems abounds. Extinct species flocks of semionotid fishes (related to the extant gars) have been described from ancient Mesozoic freshwater rift lakes within continental North America (McCune 2004), where both spatial and temporal fossil series are available (McCune et al. 1984), so the phenomenon of adaptive speciation within a lake is not new. Yet the study of current situations helped clarify some key questions as to the mechanisms of speciation within a confined environment. This started with the seminal study by Fryer and Iles on the cichlid species flocks of the Great Lakes of Africa (Fryer & Iles 1972), followed by the discovery of other, more reduced, species flocks such as the Cyprinodon pupfishes in the Yucatan Peninsula (Humphries & Miller 1981), the barbs of lake Tana, Ethiopia (Nagelkerke et al. 1994), the sculpins of Lake Baikal (Kontula et al. 2003) and the sailfin silversides of the Malili Lakes, Sulawesi (Herder et al. 2006). Niche partitioning and feeding mechanisms were a major focus, and indeed feeding specialization followed by reproductive isolation is central to ecological speciation in fish species flocks (Barlow 2000; Nosil 2012) and not unlike what is observed in Darwin's finches (Grant & Grant 2006; Rands et al. 2013). Cichlid flocks that evolved independently in the Great African Lakes (Meyer et al. 1990; Verheyen et al. 2003; Sturmbauer et al. 2011; Loh et al. 2013) belong together with the wrasses and damselfishes to the Ovalentaria, a group of fish with highly developed and specialized pharyngeal jaws (Wainwright et al. 2012; Betancur et al. 2013; Near et al. 2013). With more than 500 species found within a single lake (Lowe-McConnell 1994), early morphological work on feeding specializations begat the search for developmental genes responsible for the origin of morphological differences in pharyngeal jaws, a proxy to understand the underpinnings of ecological speciation via feeding specialization in this group (Albertson et al. 2003). Yet, the mechanisms of speciation within a lake are the result of several interconnected factors, divergent selection on feeding types being just one of them. Indeed, besides the well-known cichlids, other, nonlabroid species, such as Mastacembelid eels and Synodontis catfish also show adaptive radiation in those lakes, albeit in lesser numbers (Day & Wilkinson 2006; Brown et al. 2010; Wright 2011). To tease out the various factors involved, much simpler systems were sought.

The ecological component may be evaluated in its simplest form, when only two ecotypes are found. In that situation, ecological speciation occurs as a result of the adaptation to two different environments, later followed by secondary contact and reproductive isolation (with reinforcement if hybrids exhibit lowered fitness; Rundle & Schluter 2004). A perfect case scenario was found in three-spined sticklebacks (Gasterosteus aculeatus), a species complex that is found both in freshwater and in coastal marine environments of the higher latitudes in the northern hemisphere. In postglacial freshwater lakes in British Columbia, Canada, two sympatric forms are present, a limnetic form that specialized on plankton feeding and a benthic form that feeds primarily on benthic invertebrates, the primary source of their ecological divergence (Schluter & McPhail 1992; Schluter 1993). They consequently show differences in their shape and in particular in their gill rakers, which are comb-like structures used to trap food and most developed in planktonic feeding forms. This situation arose independently several times, suggesting similar evolutionary constraints and thus becoming a very clear and simple model for parallel evolution, adaptive radiation and ecological speciation (Nagel & Schluter 1998; Schluter 2000; McKinnon & Rundle 2002; but see Ishikawa et al. 2013). With the sequencing of more than 20 stickleback genomes and population-level genome scans (RAD sequencing), the genomic regions under selection were recently identified (Hohenlohe, et al. 2010a; Jones et al. 2012). Importantly, the limnetic-benthic model goes beyond sticklebacks. It was found in other systems, mostly in North American glacial regions (Taylor 1999), such as the lake whitefish (Coregonus clupeaformis; Gagnaire et al. 2013), but also in the Neotropical Midas cichlid species complex (Muschick et al. 2011).

The stickleback system fits the ecological speciation model, yet it does not require sympatry, at least not in its first stage, because in this model, adaptation to different environments may occur in allopatry. Indeed, it has been suggested that the limnetic form may be genetically more closely related to marine populations than to the benthic form, thus indicating that sympatric speciation within each lake may not be the most parsimonious explanation. Thus, the possibility of sympatric speciation was tantalizing but still contentious.

Where situations are more complex than the simple limnetic-benthic dichotomy, more than two species are observed (Østbye et al. 2006), and ultimately when the size of the body of water and the diversity of potential ecological niches are great, then species flocks may emerge, as is the case for Great African Lake cichlids (Sturmbauer et al. 2011). At the macroscopic scale, where phylogenies may be seen as evidence of speciation past (Barraclough & Nee 2001), early work suggested that the cichlid species flocks found in the Great African Lakes had evolved within each lake, thus sympatric speciation in some groups was a likely explanation (Meyer et al. 1990; Verheyen et al. 2003; but see Loh et al. 2013). In simpler situations, cichlids offered better situations to test for sympatric speciation, namely in Cameroon's and Nicaragua's crater lakes (Schliewen et al. 1994, 2001; Barluenga et al. 2006a). In the latter case, a combined morphological, ecological, phylogeographical and genetic approach provided convincing evidence that sympatric speciation had occurred in the Midas cichlid (Amphilophus sp.) species complex in Lake Apoyo, Nicaragua (Barluenga et al. 2006a), a claim that resulted in some debate (Barluenga et al. 2006b; Schliewen et al. 2006). In marine systems, evidence for sympatric speciation is much more difficult to assess. In the Neotropical reef gobies in the genus Elacatinus, where about 30 species are found around the Isthmus of Panama, no sister relationships were found across the Isthmus (geminate species); instead, all sister relationships were found within an ocean basin (Taylor & Hellberg 2005). Genetic differences instead matched ecological and coloration patterns and were suggestive of sympatric speciation (Fig. 2; Taylor & Hellberg 2003, 2005, 2006). Coyne & Orr (2004) defined four criteria needing to be fulfilled for sympatric speciation to be inferred: a sympatric distribution, a monophyletic sister species relationship, an ecological setting where allopatric speciation is unlikely, such as a crater lake of recent origin as described above, and complete reproductive isolation. The latter condition, however, needs to be qualibecause more recent speciation concepts fied specifically do not require reproductive isolation (Hausdorf 2011). For greenling from Japan (genus Hexagrammos), where these conditions are met (except for reproductive isolation), a combination of experiments and fitness levels of artificial crosses were tested, thus providing a solid case for sympatric speciation in marine fishes (Crow *et al.* 2010).

#### Sexual component

Studies that focus on the sexual component of speciation have steadily been increasing in the past few years (Coyne & Orr 2004). In fishes, male courtship translates primarily in behavioural displays and coloration signals. Where water is naturally turbid, male display may take unusual forms. One spectacular example is found in West Africa's mormyrid elephant fishes that use weak electric fields generated by muscular contractions to assess their environment and feed. There, an entire species flock is the result of sexual selection on male electric displays (Sullivan et al. 2002; Arnegard et al. 2010). In clear water, the most prominent aspect of male display involves reflection and coloration (Maan et al. 2010). Indeed, when clear water becomes turbid due to unnatural alterations, as was the case in Lake Victoria following the introduction of the Nile perch (which required smoking as opposed to the traditional drying of smaller cichlid fishes, thus leading to deforestation and the subsequent soil runoff), break down of assortative mating resulted in rampant hybridization and its associated loss of diversity in local cichlids (Goldschmidt 1996; Seehausen 1997).

Divergent selection on sensory systems may cause speciation through sensory drive. This is observed when female sensory bias plays a role in initiating the process of a given display as was shown in swordtails (genus Xiphophorus), where females select large colourful swords (Meyer 1997; Rosenthal & Evans 1998). For mouthbrooding haplochromine cichlids, high speciation rates were presumed to be driven by sensory bias where females are attracted to egg spots (egg-shaped markings in the males' anal fin), but experimental work determined that this was unlikely (Henning & Meyer 2012). In contrast, female sensory bias for particular male nuptial colours was theoretically predicted, modelled and observed in Lake Victoria (Maan et al. 2006; Kawata et al. 2007; Seehausen et al. 2008). A correlation was found between the colour of Pundamilia cichlids (red or blue) and their visual pigments (opsin genes; Carleton et al. 2005). There, opsins are first adapted to different shallow- and deep-water light environments with their respective H and P alleles. Allele H is most associated with red male nuptial display, while the P allele is mostly associated with the blue phenotype. Males specifically display in wavelengths that are best seen by females, resulting in assortative mating pairs, and eventually speciation is the outcome of sensory drive. The predicted replicated blue/red species pairs were observed several times in the *Pundamilia* species complex (Seehausen *et al.* 2008; Terai & Okada 2011; Fig. 3). Expectedly, mate choice based on male coloration is a way to rapidly create reproductive isolation (Wagner *et al.* 2012). The resulting assortative mating has been widely observed directly or indirectly (using genetic signatures), in both marine and freshwater fishes (Knight & Turner 2004; Puebla *et al.* 2007, 2012;




Fig. 3 The male nuptial phenotypes and long-wave sensitive opsin (LWS) allele group frequencies of all studied sympatric species and population pairs of Pundamilia. The hatched line separates the P. pundamilia/P. nyererei complex from other species pairs. Left column: blue types, right column: red dorsum and red chest types. From top: representative males of blue and reddish phenotypes in the variable but predominantly blue Pundamilia population from Marumbi Island; representative males of blue and reddish phenotypes in the variable but predominantly blue Pundamilia population from Luanso Island; representative males of the blue and red incipient species from Kissenda Island; representative males of the blue and red incipient species from Python Island; representative males of P. pundamilia and P. nyererei from Makobe Island; representative males of P. pundamilia and P. igneopinnis from Igombe Island; representative males of P. azurea and P. sp. 'red head' (red chest type) from Ruti and Zue islands respectively, these species are sympatric and syntopic at Mabibi Islands, situated between Zue and Ruti Islands. Numbers in the allele frequency pies are the number of haplotypes sequenced. From Seehausen et al. (2008).

Blais *et al.* 2009; Leray *et al.* 2010; Smadja & Butlin 2011). For example, at least nine colour morphs of the Caribbean hamlets (genus *Hypoplectrus*) have been observed mating assortatively, as suggested prior to incipient speciation (Fischer 1980; Domeier 1994; Puebla *et al.* 2007, 2012), yet nearly no genetic divergence has yet been found between *Hypoplectrus* morphospecies when using a number of different molecular assays (McCartney *et al.* 2003; Ramon *et al.* 2003; Puebla *et al.* 2007, 2012; Barreto & McCartney 2008).

To fully appreciate the visual environment of fishes, work has been done either at the ecological level, as for the classic case of guppies (Endler 1980; Kodric-Brown 1985), looking at visual pigments (Cummings & Partridge 2001), or by sequencing opsin genes (visual pigments) to indirectly elucidate visual potential driven by sexual selection, as mentioned above and in other cases as well (Carleton *et al.* 2005; Terai *et al.* 2006; Seehausen *et al.* 2008; Miyagi *et al.* 2012). The more difficult task of identifying the genes responsible for display coloration was achieved by looking at differential expression in transcriptomes of divergent colour morphs of the Midas cichlid (Henning *et al.* 2013).

An intriguing case of potential runaway selection was uncovered in species of Lake Malawi mbuna (rockdwelling) cichlids. Ecological and molecular mapping work was done on a colour morph, orange blotch (OB), which is predominantly found in females in both Lake Malawi and Lake Victoria (Streelman et al. 2003; Ser et al. 2010). Recently, the situation became more complex because the interest in coloration and mating shifted to the issue of sexual conflicts. In this context, speciation may occur through the interplay of assortative mating, sexual conflict and colour patterns (Kocher 2004; Parnell & Streelman 2013). What was unexpected was that the OB colour was found to be linked with the ZW female sex-determining locus (found on chromosome 5), and the blue nuptial colour pattern was linked with two XY male sex-determining loci found on two different chromosomes (Parnell & Streelman 2013). Thus, this system is a perfect setup for a role of 'polygenic sex-determining systems in rapid evolutionary diversification' (Parnell & Streelman 2013). This system may explain both the high diversification of Great African Lake cichlid flocks and its unusual fast rate.

As discussed above, prezygotic isolation via assortative mating is well documented in fish. The fertilization stage has also been an important topic of investigation as it relates to potential for reproductive barriers. The study of the fast-evolving gamete recognition proteins is key to understanding speciation in marine invertebrates (Vacquier 1998; Palumbi 2009); yet, little is known about their counterparts in vertebrates in general and in fishes in particular. Zona pellucida, ZP, glycoproteins, which are represented by at least seven genes in fish, have been sequenced and are good candidates for the egg portion of the equation, but no experimental work has been done to relate genotype, gamete incompatibilities and speciation in fishes (Sun et al. 2010). Instead, an indirect measure of sexual conflict and sperm competition has been gathered in a very large number of studies through the evaluation of levels of multiple paternity or multiple maternity (in reversed gender role pipefish and seahorses) in fishes (Jones & Avise 1994; Reisser et al. 2009; Coleman & Jones 2011; Liu & Avise 2011). High levels of multiple paternity (intraspecific) and hybridization (interspecific) clearly show that prezygotic isolation at the fertilization stage is not the primary means of reproductive isolation in fishes. In fact, in some cases, hybridization has generated diversity resulting in speciation (Dowling & DeMarais 1993; Keller et al. 2012). For example, in cases where new ecological niches can quickly be invaded, fitness advantages may be gained by populations where hybridization is common (Seehausen 2004). Following this model, empirical data have been accumulating, showing that this phenomenon, once considered extremely rare, may be more common than once thought (Salzburger et al. 2002; Koblmüller et al. 2007; Genner & Turner 2012; Ward et al. 2012; Cui et al. 2013). The general (and likely more common) rule, however, that postzygotic isolation occurs via lowered hybrid fitness (known as the Dobzhansky-Muller model of hybrid incompatibility) has been show in several examples (Rogers & Bernatchez 2006; Crow et al. 2007, 2010; Gagnaire et al. 2012a,b; Montanari et al. 2012).

## Conclusion—towards a unifying genomic approach

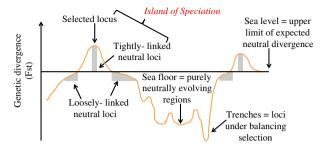
Speciation in different systems tend to result from some predominant factor; yet, artificially separating the different factors that play a role in speciation, as was done above, is to caricature a complex process that has multiple facets. Luckily, it is now possible to take a more comprehensive view of the entire process (Maan & Seehausen 2011). As was shown extensively above, fish present a very diverse array of scenarios, making them an ideal model to study speciation processes. That said, speciation in fishes has constraints that are peculiar to this group. Mating processes that rely on communication have to accommodate the aquatic medium, be it turbid, clear, with or without colour, ultraviolet or polarized light. This in turn will influence female choice and male display, which will drive the strength of assortative mating (Langerhans & Makowicz 2013; Langerhans & Riesch 2013). External fertilization has also resulted in strong potential for prezygotic isolation.

Once fertilized, eggs and larvae generally move freely in the water column and thus influence dispersal, gene flow and the likelihood of breeding incompatibilities via neutral processes.

All these factors have been studied at length, as we have discussed, but mostly in isolation. For technical reasons, trying to understand speciation at the genetic level used to be restricted to the search of a single or few genes that would be the speciation smoking gun. Following the Dobzhansky-Muller (DM) model of hybrid incompatibility, where a gene would bring overall fitness to zero in a hybrid, the melanoma-causing gene Xmrk-2 in Xiphophorus swordtail hybrids, which has also deleterious effects in other fish species, such as medaka, was considered a good speciation gene candidate (Wu & Ting 2004). The recent developments of massively parallel sequencing are now allowing us to have a much more global view of the speciation process. They are bringing together, for the first time, genomic approaches that are unifying the language of speciation (Butlin et al. 2012; Gagnaire et al. 2013). All the factors influencing speciation leave strong genomic signatures and time is ripe to identify the fundamental molecular mechanisms responsible for these effects (Andrew et al. 2013).

In the early phase of speciation, gene flow occurs between two incipient species, which is theoretically an impediment to the genetic diversification necessary to produce a breeding barrier (Kulathinal et al. 2009). At the genomic level, however, chromosomal rearrangements and differential recombination will produce differential geneflow levels along the genome (Rieseberg 2001). In the best studied case of recent speciation, humans and chimps, genomic regions that are syntenic (where gene order is maintained in a colinear fashion) show much higher levels of gene flow than regions that are not (Farré et al. 2013). These regions are visualized as a local increase in Fst levels and create an opportunity for genetic disruption resulting in speciation, and these regions are often referred to as speciation islands (Nielsen et al. 2009; Nosil & Feder 2012; Hemmer-Hansen et al. 2013; Fig. 4). Therefore, high recombination would theoretically increase speciation rates. Genomic regions of high recombination were identified either as GC-rich regions or as fragile regions where GC content rapidly changes along the chromosomes (Fullerton et al. 2001; Marsolier-Kergoat & Yeramian 2009; Watanabe & Maekawa 2013). In general, fishes tend to be AT rich and homogeneous (meaning with few compositional jumps in their genome; Bucciarelli et al. 2002, 2009), suggesting that at the macroscopic scale, speciation rates should be relatively low in fishes.

Within the islands of speciation, it is unclear what may produce breeding barriers. The rapid divergence of



**Fig. 4** Genomic islands of speciation. Schematic illustration of expected patterns of differentiation along a chromosome. Trenches represent regions under balancing selection that may be lower than average neutral loci (O'Farrell *et al.* 2012), sea floor represents purely neutrally evolving regions, and sea level represents a 'neutrality threshold'. Islands are genomic regions exhibiting greater differentiation than expected under neutrality, thereby rising above sea level. Drawing modified from Nosil *et al.* (2009).

regions that experience low levels of gene flow may, in itself, prevent effective reproduction, not unlike the predictions of the DM model of hybrid incompatibility. In that respect, the islands of speciation, which persist in the face of high gene flow, were proposed to contain the genes responsible for reproductive isolation (Turner et al. 2005), which would be identified using Fst outlier methods for example (Storz 2005); however, this is clearly not always the case (Macaya-Sanz et al. 2011). Instead, reproductive barriers may simply be generated by genetic incompatibilities due to a lack of syntenic regions (Stukenbrock et al. 2010), and there should be little difference if the regions are coding or noncoding, yet this remains controversial (Woolston 2013). Admittedly, the presence in those regions of key genes involved in reproduction predicts an increase in speciation rates. Because genes tend to be at higher concentration in GC-rich regions (Bernardi 2000) and those are subjected to higher recombination levels, there may be a link between a higher than expected concentration of genes and the location of speciation islands.

These are exciting times for the field of speciation, because we have new tools to quickly identify large numbers of SNPs and their significance to genetic divergence and speciation (Bernatchez *et al.* 2010; Hohenlohe *et al.* 2012; Krück *et al.* 2013). Vast amount of sequencing is affordable (e.g. Amemiya *et al.* 2013), and analytical tools are available to assess the demographic history of a species using the genomic sequence of very few or even a single individual, thus allowing for probing speciation events from the recent past (Li & Durbin 2011; Miller *et al.* 2012). Yet, as genomic tools become incredibly powerful and affordable, major biological questions remain, and these can only be fully understood in the light of careful examination and understanding of the actual organism in its natural environment. It is ironic that the mechanisms of speciation are becoming best understood in an era where the environment that promotes speciation is being relentlessly degraded.

#### Acknowledgements

I would like to thank my colleagues of the Department of Ecology and Evolutionary Biology at the University of California Santa Cruz for having broadened my biological knowledge over the years, in particular Pete Raimondi, Mark Carr, Grant Pogson, Bruce Lyon, Barry Sinervo and John Thompson. I would like to thank Kendall Clements for numerous discussion on fish ecology and speciation. I would like to thank my father, Giorgio Bernardi, for discussing genome evolution for the better part of the last 30 years. Finally, I would also like to thank the members of my laboratory for their patience, good food and good humour, which makes my daily work most enjoyable.

#### References

- Albert JS, Crampton WGR (2010) The geography and ecology of diversification in neotropical freshwaters. *Nature Education Knowledge*, **3**, 13.
- Albert JS, Reis R (2011) Historical Biogeography of Neotropical Freshwater Fishes. University of California Press, Berkeley, CA.
- Albertson RC, Streelman JT, Kocher TD (2003) Directional selection has shaped the oral jaws of Lake Malawi cichlid fishes. *Proceedings of the National Academy of Sciences of the United States of America*, **2003**, 5252–5257.
- Alesandrini S, Bernardi G (1999) Ancient species flocks and recent speciation events: what can Rockfish teach us about Cichlids (and vice versa)? *Journal of Molecular Evolution*, **49**, 814–818.
- Allen GR (2008) Conservation hotspots of biodiversity and endemism for Indo-Pacific coral reef fishes. *Aquatic Conservation: Marine and Freshwater Ecosystems*, **18**, 541–556.
- Allen G, Erdmann MV (2012) Reef Fishes of the East Indies. University of Hawaii Press, Perth, Australia.
- Allendorf FW, Thorgaard GH (1984) Tetraploidy and the evolution of Salmonid fishes. In: *Evolutionary Genetics of Fishes* (ed. Turner BJ), pp. 1–54. Plenum Press, New York, New York.
- Almany GR, Berumen ML, Thorrold SR, Planes S, Jones GP (2007) Local replenishment of coral reef fish populations in a marine reserve. *Science (New York, NY)*, **316**, 742–744.
- Amemiya CT, Alföldi J, Lee AP *et al.* (2013) The African coelacanth genome provides insights into tetrapod evolution. *Nature*, **496**, 311–316.
- Andrew RL, Bernatchez L, Bonin A et al. (2013) A road map for molecular ecology. *Molecular Ecology*, 22, 2605–2626.
- April J, Hanner RH, Dion-Côté A-M, Bernatchez L (2013a) Glacial cycles as an allopatric speciation pump in north-eastern American freshwater fishes. *Molecular Ecology*, **22**, 409–422.
- April J, Hanner RH, Mayden RL, Bernatchez L (2013b) Metabolic rate and climatic fluctuations shape continental wide pattern of genetic divergence and biodiversity in fishes (ed. Liu Z). *PLoS One*, 8, e70296.
- Arnegard ME, McIntyre PB, Harmon LJ *et al.* (2010) Sexual signal evolution outpaces ecological divergence during electric fish species radiation. *The American Naturalist*, **176**, 335–356.

#### 5496 G. BERNARDI

- Avise JC (1992) Molecular population structure and the biogeographic history of a regional fauna: a case history with lessons for conservation biology. *Oikos*, **63**, 62–76.
- Avise JC (2000) Phylogeography: The History and Formation of Species. Harvard University Press, Cambridge, Massachusetts.
- Avise JC (2004) Molecular Markers, Natural History, and Evolution. Sinauer, Sunderland, Massachusetts.
- Barlow GW (2000) The Cichlid Fishes: Nature's Grand Experiment in Evolution. Perseus, Cambridge, Massachusetts.
- Barluenga M, Stoelting KN, Salzburger W, Muschick M, Meyer A (2006a) Evolutionary biology—evidence for sympatric speciation? Reply Nature, 444, E13.
- Barluenga M, Stölting KN, Salzburger W, Muschick M, Meyer A (2006b) Sympatric speciation in Nicaraguan crater lake cichlid fish. *Nature*, 439, 719–723.
- Barraclough TG, Nee S (2001) Phylogenetics and speciation. *Trends in Ecology and Evolution*, **16**, 391–399.
- Barreto FS, McCartney MA (2008) Extraordinary AFLP fingerprint similarity despite strong assortative mating between reef fish color morphospecies. *Evolution*, **62**, 226–233.
- Bermingham E, McCafferty S, Martin AP (1997) Fish biogeography and molecular clocks: perspectives from the Panamanian Isthmus. In: *Molecular Systematics of Fishes* (eds Kocher TD, Stepien CA), pp. 113–128. Academic Press, New York, New York.
- Bernardi G (2000) Isochores and the evolutionary genomics of vertebrates. *Gene*, **241**, 3–17.
- Bernardi G (2011) Monophyletic origin of brood care in damselfishes. *Molecular Phylogenetics and Evolution*, **59**, 245–248.
- Bernardi G, Bernardi G (1990) Compositional patterns in the nuclear genome of cold-blooded vertebrates. *Journal of Molecular Evolution*, 31, 265–281.
- Bernardi G, Findley L, Rocha-Olivares A (2003) Vicariance and dispersal across Baja California in disjunct marine fish populations. *Evolution*, 57, 1599–1609.
- Bernardi G, Beldade R, Holbrook SJ, Schmitt RJ (2012a) Full-Sibs in Cohorts of Newly Settled Coral Reef Fishes (ed. Ferse SCA). PLoS One, 7, e44953.
- Bernardi G, Wiley EO, Mansour H *et al.* (2012b) The fishes of Genome 10K. *Marine Genomics*, **7**, 3–6.
- Bernatchez L, Renaut S, Whiteley AR et al. (2010) On the origin of species: insights from the ecological genomics of lake whitefish. Philosophical Transactions of the Royal Society of London. Series B, Biological Sciences, 365, 1783–1800.
- Berumen ML, Almany GR, Planes S et al. (2012) Persistence of self-recruitment and patterns of larval connectivity in a marine protected area network. Ecology and Evolution, 2, 444–452.
- Betancur-R R, Broughton RE, Wiley EO et al. (2013) The tree of life and a new classification of bony fishes. PLOS Currents Tree of Life, doi: 10.1371/currents.tol.53ba26640df0ccaee75bb1 65c8c26288.
- Blais J, Plenderleith M, Rico C et al. (2009) Assortative mating among Lake Malawi cichlid fish populations is not simply predictable from male nuptial colour. BMC Evolutionary Biology, 9, 53.
- Bowen BW, Bass AL, Rocha LA, Grant WS, Robertson DR (2001) Phylogeography of the trumpetfishes (Aulostomus): ring species complex on a global scale. *Evolution*, 55, 1029–1039.
- Brenner S, Elgar G, Sandford R et al. (1993) Characterization of the pufferfish (Fugu) genome as a compact model vertebrate genome. Nature, 366, 265–268.

- Brown KJ, Rüber L, Bills R, Day JJ (2010) Mastacembelid eels support Lake Tanganyika as an evolutionary hotspot of diversification. BMC Evolutionary Biology, 10, 188.
- Bucciarelli G, Bernardi G, Bernardi G (2002) An ultracentrifugation analysis of two hundred fish genomes. *Gene*, **295**, 153– 162.
- Bucciarelli G, Di Filippo M, Costagliola D *et al.* (2009) Environmental genomics: a tale of two fishes. *Molecular Biology and Evolution*, **26**, 1235–1243.
- Burridge CP, Craw D, Waters JM (2006) River capture, range expansion, and cladogenesis: the genetic signature of freshwater vicariance. *Evolution*, **60**, 1038–1049.
- Butlin R, Debelle A, Kerth C *et al.* (2012) What do we need to know about speciation? *Trends in Ecology and Evolution*, 27, 27–39.
- Carleton KL, Parry JWL, Bowmaker JK, Hunt DM, Seehausen O (2005) Colour vision and speciation in Lake Victoria cichlids of the genus *Pundamilia*. *Molecular Ecology*, **14**, 4341– 4353.
- Carpenter KE, Springer VG (2005) The center of the center of marine shore fish biodiversity: the Philippine Islands. *Environmental Biology of Fishes*, **72**, 467–480.
- Carstens BC, Pelletier TA, Reid NM, Satler JD (2013) How to fail at species delimitation. *Molecular Ecology*, **22**, 4369–4383.
- Chen W-J, Lavoué S, Mayden RL (2013) Evolutionary origin and early biogeography of otophysan fishes (ostariophysi: teleostei). Evolution; International Journal of Organic Evolution, 67, 2218–2239.
- Coleman SW, Jones AG (2011) Patterns of multiple paternity and maternity in fishes. *Biological Journal of the Linnean Society*, **103**, 735–760.
- Colosimo PF, Hosemann KE, Balabhadra S *et al.* (2005) Widespread parallel evolution in sticklebacks by repeated fixation of ectodysplasin alleles. *Science*, **307**, 1928–1933.
- Coyne JA, Orr HA (2004) *Speciation*. Sinauer Associates Inc., Sunderland, Massachusetts.
- Craig MT, Eble JA, Bowen BW (2010) Origins, ages and population histories: comparative phylogeography of endemic Hawaiian butterflyfishes (genus *Chaetodon*). *Journal of Biogeography*, **37**, 2125–2136.
- Crow KD, Munehara H, Kanamoto Z et al. (2007) Maintenance of species boundaries despite rampant hybridization between three species of reef fishes (*Hexagrammidae*): implications for the role of selection. *Biological Journal of the Linnean Society*, **91**, 135–147.
- Crow KD, Munehara H, Bernardi G (2010) Sympatric speciation in a genus of marine reef fishes. *Molecular Ecology*, 19, 2089–2105.
- Cui R, Schumer M, Kruesi K *et al.* (2013) Phylogenomics reveals extensive reticulate evolution in *Xiphophorus* fishes. *Evolution*, **67**, 2166–2179.
- Cummings ME, Partridge JC (2001) Visual pigments and optical habitats of surfperch (Embiotocidae) in the California kelp forest. Journal of Comparative Physiology A Neuroethology Sensory Neural and Behavioral Physiology, **187**, 875–889.
- Dawson MN (2001) Phylogeography in coastal marine animals: a solution from California? *Journal of Biogeography*, **28**, 723–736.
- Day JJ, Wilkinson M (2006) On the origin of the *Synodontis* catfish species flock from Lake Tanganyika. *Biology Letters*, **2**, 548–552.

- De Queiroz K (1998) The general lineage concept of species, species criteria, and the process of speciation: a conceptual unification and terminological recommendations. In: *Endless Forms Species and Speciation* (eds Howard DJ, Berlocher SH), pp. 57–75. Oxford University Press, New York, New York.
- Dieckman U, Doebeli M, Metz JAJ, Tautz D (2004) Adaptive Speciation. Cambridge University Press, Cambridge, UK.
- Doherty PJ, Planes S, Mather P (1995) Gene flow and larval duration in seven species of fish from the Great Barrier Reef. *Ecology*, **76**, 2373–2391.
- Domeier ML (1994) Speciation in the serranid fish *Hypoplectrus*. Bulletin of Marine Science, **54**, 103–141.
- Domingues VS, Bucciarelli G, Almada VC, Bernardi G (2005) Historical colonization and demography of the Mediterranean damselfish, *Chromis chromis. Molecular Ecology*, 14, 4051–4063.
- Donaldson KA, Wilson RR (1999) Amphi-panamic geminates of snook (Percoidei: Centropomidae) provide a calibration of the divergence rate in the mitochondrial DNA control region of fishes. *Molecular Phylogenetics and Evolution*, **13**, 208–213.
- Dowling TE, DeMarais BD (1993) Evolutionary significance of introgressive hybridization in cyprinid fishes. *Nature*, **362**, 444–446.
- Drew JA, Barber PH (2012) Comparative phylogeography in Fijian coral reef fishes: a multi-taxa approach towards marine reserve design (ed. Matz MV). *PLoS One*, 7, e47710.
- Drucker EG, Jensen JS (1991) Functional analysis of a specialized prey processing behavior: winnowing by surfperches (Teleostei: *Embiotocidae*). *Journal of Morphology*, **210**, 267–287.
- Ebeling AW, Laur DR (1986) Foraging in surfperches—resource partitioning or individualistic responses. *Environmental Biology of Fishes*, **16**, 123–133.
- Eble J, Toonen R, Sorenson L *et al.* (2011) Escaping paradise: larval export from Hawaii in an Indo-Pacific reef fish, the yellow tang *Zebrasoma flavescens*. *Marine Ecology Progress Series*, **428**, 245–258.
- Egger B, Koblmüller S, Sturmbauer C, Sefc KM (2007) Nuclear and mitochondrial data reveal different evolutionary processes in the Lake Tanganyika cichlid genus Tropheus. *BMC Evolutionary Biology*, 7, 137.
- Endler JA (1980) Natural selection on color patterns in *Poecilia* reticulata. Evolution of Species Flocks, **34**, 76–91.
- Farré M, Micheletti D, Ruiz-Herrera A (2013) Recombination rates and genomic shuffling in human and chimpanzee–a new twist in the chromosomal speciation theory. *Molecular Biology and Evolution*, **30**, 853–864.
- Faurby S, Barber PH (2012) Theoretical limits to the correlation between pelagic larval duration and population genetic structure. *Molecular Ecology*, **21**, 3419–3432.
- Fischer EA (1980) Speciation in the Hamlets (Hypoplectrus: *Serranidae*): a continuing enigma. *Copeia*, **1980**, 649–659.
- Fryer G, Iles TD (1972) *The Cichlid Fishes of the Great Lakes of Africa* (ed. Oliver & Boyd), pp. 1–641. Oliver & Boyd, Edinburgh, UK.
- Fullerton SM, Carvalho AB, Clark AG (2001) Local rates of recombination are positively correlated with GC content in the human genome. *Molecular Biology and Evolution*, **18**, 1139–1142.
- Gagnaire P-A, Normandeau E, Bernatchez L (2012a) Comparative genomics reveals adaptive protein evolution and a possible cytonuclear incompatibility between European and American Eels. *Molecular Biology and Evolution*, **29**, 2909–2919.

- Gagnaire P-A, Normandeau E, Pavey SA, Bernatchez L (2012b) Mapping phenotypic, expression and transmission ratio distortion QTL using RAD markers in the Lake Whitefish (*Coregonus clupeaformis*). *Molecular Ecology*, **22**, 3036–3048.
- Gagnaire P-A, Pavey SA, Normandeau E, Bernatchez L (2013) The genetic architecture of reproductive isolation during speciation-with-gene-flow in Lake Whitefish species pairs assessed by Rad-Sequencing. *Evolution*, 67, 2483–2497.
- Gaither MR, Rocha LA (2013) Origins of species richness in the Indo-Malay-Philippine biodiversity hotspot: evidence for the centre of overlap hypothesis. *Journal of Biogeography*, **40**, 1638–1648.
- Genner MJ, Turner GF (2012) Ancient hybridization and phenotypic novelty within Lake Malawi's cichlid fish radiation. *Molecular Biology and Evolution*, **29**, 195–206.
- Giddelo C (2002) Impact of rifting and hydrography on the genetic structure of *Clarias gariepinus* in eastern Africa. *Journal of Fish Biology*, **60**, 1252–1266.
- Goldschmidt T (1996) Darwin's Dreampond: Drama on Lake Victoria. MIT Press, Cambridge, Massachusetts.
- Grant WS, Bowen BW (1998) Shallow population histories in deep evolutionary lineages of marine fishes: insights from sardines and anchovies and lessons for conservation. *Journal* of *Heredity*, **89**, 415–426.
- Grant PR, Grant BR (2006) Evolution of character displacement in Darwin's finches. *Science (New York, NY)*, **313**, 224–226.
- Gravilets S (2004) *Fitness Landscapes and the Origin of Species*. Princeton University Press, Princeton, New Jersey.
- Gross MR, Sargent RC (1985) The evolution of male and female parental care in fishes. *American Zoologist*, **25**, 807–822.
- Guyon R, Rakotomanga M, Azzouzi N et al. (2012) A high-resolution map of the Nile tilapia genome: a resource for studying cichlids and other percomorphs. BMC Genomics, **13**, 222.
- Harrison HB, Williamson DH, Evans RD *et al.* (2012) Larval export from marine reserves and the recruitment benefit for fish and fisheries. *Current Biology: CB*, **22**, 1023–1028.
- Hausdorf B (2011) Progress toward a general species concept. *Evolution*, **65**, 923–931.
- Helfman G, Collette BB, Facey DE, Bowen BW (2009) *The Diversity of Fishes: Biology, Evolution, and Ecology.* Wiley-Blackwell, Hoboken, New Jersey.
- Hemmer-Hansen J, Nielsen EE, Therkildsen NO et al. (2013) A genomic island linked to ecotype divergence in Atlantic cod. *Molecular Ecology*, 22, 2653–2667.
- Henning F, Meyer A (2012) Eggspot number and sexual selection in the cichlid fish Astatotilapia burtoni. PLoS One, 7, e43695.
- Henning F, Jones JC, Franchini P, Meyer A (2013) Transcriptomics of morphological color change in polychromatic *Midas cichlids. BMC Genomics*, **14**, 171.
- Herder F, Nolte AW, Pfaender J *et al.* (2006) Adaptive radiation and hybridization in Wallace's Dreamponds: evidence from sailfin silversides in the Malili Lakes of Sulawesi. *Proceedings of the Royal Society B Biological Sciences, London*, **273**, 2209– 2217.
- Hermann CM, Sefc KM, Koblmüller S (2011) Ancient origin and recent divergence of a haplochromine cichlid lineage from isolated water bodies in the East African Rift system. *Journal of Fish Biology*, **79**, 1356–1369.
- von der Heyden S, Bowie RCK, Prochazka K et al. (2011) Phylogeographic patterns and cryptic speciation across

oceanographic barriers in South African intertidal fishes. *Journal of Evolutionary Biology*, **24**, 2505–2519.

- Hickey AJR, Lavery SD, Hannan DA, Baker CS, Clements KD (2009) New Zealand triplefin fishes (family Tripterygiidae): contrasting population structure and mtDNA diversity within a marine species flock. *Molecular Ecology*, **18**, 680–696.
- Hinegardner R, Rosen DE (1972) Cellular DNA content and the evolution of Teleostean fishes. *The American Naturalist*, **106**, 621–644.
- Hohenlohe PA, Bassham S, Etter PD, *et al.* (2010a) Population genomics of parallel adaptation in threespine stickleback using sequenced RAD tags. *PLoS Genetics*, **6**, e1000862.
- Hohenlohe PA, Phillips PC, Cresko WA (2010b) Using population genomics to detect selection in natural populations: key concepts and methodological considerations. *International Journal of Plant Sciences*, **171**, 1059–1071.
- Hohenlohe PA, Bassham S, Currey M, Cresko WA (2012) Extensive linkage disequilibrium and parallel adaptive divergence across threespine stickleback genomes. *Philosophical Transactions of the Royal Society of London Series B-Biological Sciences*, 367, 395–408.
- Howard DJ, Berlocher SH (1998) Endless Forms: Species and Speciation (eds Howard DJ, Berlocher SH), pp. 1–470. Oxford University Press, New York, New York.
- Howe K, Clark MD, Torroja CF *et al.* (2013) The zebrafish reference genome sequence and its relationship to the human genome. *Nature*, **496**, 498–503.
- Huang D, Bernardi G (2001) Disjunct Sea of Cortez-Pacific Ocean Gillichthys mirabilis populations and the evolutionary origin of their Sea of Cortez endemic relative, Gillichthys seta. *Marine Biology*, **138**, 421–428.
- Humphries JM, Miller RR (1981) A remarkable species flock of pupfishes, genus Cyprinodon, from Yucatan, Mexico. *Copeia*, 1981, 52–64.
- Ishikawa A, Takeuchi N, Kusakabe M et al. (2013) Speciation in ninespine stickleback: reproductive isolation and phenotypic divergence among cryptic species of Japanese ninespine stickleback. Journal of Evolutionary Biology, 26, 1417–1430.
- Jaillon O, Aury J-M, Brunet F et al. (2004) Genome duplication in the teleost fish Tetraodon nigroviridis reveals the early vertebrate proto-karyotype. Nature, 431, 946–957.
- Janko K, Marshall C, Musilová Z et al. (2011) Multilocus analyses of an Antarctic fish species flock (Teleostei, Notothenioidei, Trematominae): phylogenetic approach and test of the early-radiation event. *Molecular Phylogenetics and Evolution*, 60, 305–316.
- Johns GC, Avise JC (1998) Tests for ancient species flocks based on molecular phylogenetic appraisals of Sebastes rockfishes and other marine fishes. *Evolution*, **52**, 1135–1146.
- Jones AG, Avise JC (1994) Mating systems and sexual selection in male-pregnant pipefishes and seahorses: insights from microsatellite-based studies of maternity. *The Journal of Heredity*, 92, 150–158.
- Jones GP, Milicich MJ, Emslie MJ, Lunow C (1999) Selfrecruitment in a coral reef fish population. *Nature*, 402, 802– 804.
- Jones GP, Planes S, Thorrold SR (2005) Coral reef fish larvae settle close to home. *Current Biology: CB*, **15**, 1314–1318.
- Jones FC, Grabherr MG, Chan YF et al. (2012) The genomic basis of adaptive evolution in threespine sticklebacks. *Nature*, 484, 55–61.

- Jordan DS (1908) The law of geminate species. American Naturalist, 42, 73–80.
- Kasahara M, Naruse K, Sasaki S *et al.* (2007) The medaka draft genome and insights into vertebrate genome evolution. *Nature*, 447, 714–719.
- Kawata M, Shoji A, Kawamura S, Seehausen O (2007) A genetically explicit model of speciation by sensory drive within a continuous population in aquatic environments. *BMC Evolutionary Biology*, 7, 99.
- Keller I, Wagner CE, Greuter L et al. (2012) Population genomic signatures of divergent adaptation, gene flow and hybrid speciation in the rapid radiation of Lake Victoria cichlid fishes. *Molecular Ecology*, 22, 2848–2863.
- Kelley JL, Passow CN, Plath M et al. (2012) Genomic resources for a model in adaptation and speciation research: characterization of the *Poecilia mexicana* transcriptome. *BMC Genomics*, 13, 652.
- Knight ME, Turner GF (2004) Laboratory mating trials indicate incipient speciation by sexual selection among populations of the cichlid fish *Pseudotropheus zebra* from Lake Malawi. *Proceedings of the Royal Society B Biological Sciences, London*, 271, 675–680.
- Koblmüller S, Duftner N, Sefc KM *et al.* (2007) Reticulate phylogeny of gastropod-shell-breeding cichlids from Lake Tanganyika–the result of repeated introgressive hybridization. *BMC Evolutionary Biology*, 7, 7.
- Koblmüller S, Katongo C, Phiri H, Sturmbauer C (2012) Past connection of the upper reaches of a Lake Tanganyika tributary with the upper Congo drainage suggested by genetic data of riverine cichlid fishes. *African Zoology*, **47**, 182–186.
- Kocher TD (2004) Adaptive evolution and explosive speciation: the cichlid fish model. Nature reviews. *Genetics*, **5**, 288–298.
- Kodric-Brown A (1985) Female preference and sexual selection for male coloration in the guppy (*Poecilia reticulata*). Behavioral Ecology and Sociobiology, 17, 199–205.
- Kontula T, Kirilchik SV, Väinölä R (2003) Endemic diversification of the monophyletic cottoid fish species flock in Lake Baikal explored with mtDNA sequencing. *Molecular Phylogenetics and Evolution*, 27, 143–155.
- Koop BF, Davidson WS (2008) Genomics and the genome duplication in salmonids. In: *Fisheries for Global Welfare and Environment, 5th World Fisheries Congress* (eds Tsukamoto K, Kawamura T, Takeuchi T, Beard TD Jr, Kaiser MJ), pp. 77–86. Terrapub, Tokyo, Japan.
- Krück NC, Innes DI, Ovenden JR (2013) New SNPs for population genetic analysis reveal possible cryptic speciation of eastern Australian sea mullet (*Mugil cephalus*). *Molecular Ecol*ogy Resources, **13**, 715–725.
- Kulathinal RJ, Stevison LS, Noor MAF (2009) The genomics of speciation in Drosophila: diversity, divergence, and introgression estimated using low-coverage genome sequencing. *PLoS Genetics*, 5, e1000550.
- Kunz-Ramsey Y (2008) Developmental Biology of Teleost Fishes. Springer, New York, New york.
- Kuraku S, Meyer A (2010) Whole genome duplications and the radiation of vertebrates. In: *Evolution after Gene Duplication* (eds Dittmar K, Liberles D), pp. 299–311. Wiley-Blackwell, Hoboken, New Jersey.
- Langerhans RB, Makowicz AM (2013) Sexual selection paves the road to sexual isolation during ecological speciation. *Evolutionary Ecology Research*, **15**, 633–651.

- Langerhans RB, Riesch R (2013) Speciation by selection: a framework for understanding ecology's role in speciation. *Current Zoology*, **59**, 31–52.
- Leis JM (1991) The pelagic stage of reef fishes. In: *The Ecology* of *Fishes on Coral Reefs* (ed. Sale P), pp. 182–229. Academic Press Inc., San Diego, California.
- Leray M, Beldade R, Holbrook SJ et al. (2010) Allopatric divergence and speciation in coral reef fish: the three-spot dascyllus, *Dascyllus trimaculatus*, species complex. *Evolution*, 64, 1218–1230.
- Lessios HA (2008) The Great American Schism: divergence of marine organisms after the rise of the Central American Isthmus. *Annual Review of Ecology, Evolution, and Systematics*, **39**, 63–91.
- Lessios HA, Robertson DR (2009) Crossing the impassable: genetic connections in 20 reef fishes across the eastern Pacific barrier Crossing the impassable: genetic connections in 20 reef fishes across the eastern Pacific barrier. *Proceedings of the Royal Society B Biological Sciences, London*, **273**, 2201–2208.
- Li H, Durbin R (2011) Inference of human population history from individual whole-genome sequences. *Nature*, **475**, 493– 496.
- Limborg MT, Blankenship SM, Young SF *et al.* (2012) Signatures of natural selection among lineages and habitats in *Oncorhynchus mykiss. Ecology and Evolution*, 2, 1–18.
- Liu J-X, Avise JC (2011) High degree of multiple paternity in the viviparous Shiner Perch, *Cymatogaster aggregata*, a fish with long-term female sperm storage. *Marine Biology*, **158**, 893–901.
- Loh Y-HE, Bezault E, Muenzel FM et al. (2013) Origins of shared genetic variation in African cichlids. *Molecular Biology* and Evolution, 30, 906–917.
- Lowe-McConnell RH (1994) The roles of ecological and behaviour studies of cichlids in understanding fish diversity and speciation in the African Great Lakes: a review (eds Martens K, Goddeeris B, Coulter GW). *Ergebnisse der Limnologie*, **79**, 335–345.
- Lundberg JG, Sabaj Pérez MH, Dahdul WM, Aguilera OA (2010) The Amazonian Neogene fish fauna. In: *Amazonia, Landscape and Species Evolution: A Look into the Past* (eds Hoorn CM, Wesselingh FP), pp. 281–301. Blackwell Publishing, London, UK.
- Maan ME, Seehausen O (2011) Ecology, sexual selection and speciation. *Ecology letters*, **14**, 591–602.
- Maan ME, Hofker KD, Van Alphen JJM, Seehausen O (2006) Sensory drive in cichlid speciation. *The American Naturalist*, 167, 947–954.
- Maan ME, Seehausen O, Van Alphen JJM (2010) Female mating preferences and male coloration covary with water transparency in a Lake Victoria cichlid fish. *Biological Journal of the Linnean Society*, **99**, 398–406.
- Macaya-Sanz D, Suter L, Joseph J *et al.* (2011) Genetic analysis of post-mating reproductive barriers in hybridizing European Populus species. *Heredity*, **107**, 478–486.
- Markert JA, Schelly RC, Stiassny ML (2010) Genetic isolation and morphological divergence mediated by high-energy rapids in two cichlid genera from the lower Congo rapids. *BMC Evolutionary Biology*, **10**, 149.
- Marko PB (2002) Fossil calibration of molecular clocks and the divergence times of geminate species pairs separated by the isthmus of panama. *Molecular Biology and Evolution*, **19**, 2005–2021.

- Marsolier-Kergoat M-C, Yeramian E (2009) GC content and recombination: reassessing the causal effects for the *Saccharomyces cerevisiae* genome. *Genetics*, **183**, 31–38.
- Mayr E (1942) Systematics and the Origin of Species from the Viewpoint of a Zoologist. Columbia University Press, New York, New York.
- McCartney MA, Acevedo J, Heredia C *et al.* (2003) Genetic mosaic in a marine species flock. *Molecular Ecology*, **12**, 2963–2973.
- McCune AR (2004) Diversity and speciation of semionotid fishes in Mesozoic rift lakes. In: *Adaptive Speciation* (eds Dieckman U, Doebeli M, Metz JAJ, Tautz D), pp. 362–379. Cambridge University Press, Cambridge, UK.
- McCune AR, Thomson KS, Olsen PE (1984) Semionotid fishes from the Mesozoic great lakes of North America. In: *Evolution of Species Flocks* (eds Echelle AA, Kornfield I), pp. 27–44. University of Maine Press, Orono, Maine.
- McKinnon JS, Rundle HD (2002) Speciation in nature: the threespine stickleback model systems. *Trends in Ecology & Evolution*, **17**, 480–488.
- Medrano L, Bernardi G, Couturier J, Dutrillaux B, Bernardi G (1988) Chromosome banding and genome compartmentalization in fishes. *Chromosoma*, 96, 178–183.
- Messmer V, Van Herwerden L, Munday PL, Jones GP (2005) Phylogeography of colour polymorphism in the coral reef fish *Pseudochromis fuscus*, from Papua New Guinea and the Great Barrier Reef. *Coral Reefs*, **24**, 392–402.
- Metcalfe CJ, Filée J, Germon I, Joss J, Casane D (2012) Evolution of the Australian lungfish (*Neoceratodus forsteri*) genome: a major role for CR1 and L2 LINE elements. *Molecular Biology and Evolution*, **29**, 3529–3539.
- Meyer A (1997) The evolution of sexually selected traits in male swordtail fishes (*Xiphophorus*: Poeciliidae). *Heredity*, **79**, 329–337.
- Meyer A, Van de Peer Y (2005) From 2R to 3R: evidence for a fishspecific genome duplication (FSGD). *BioEssays*, **27**, 937–945.
- Meyer A, Kocher TD, Basasibwaki P, Wilson AC (1990) Monophyletic origin of Lake Victoria cichlid fishes suggested by mitochondrial DNA sequences. *Nature*, 347, 550–553.
- Miller W, Schuster SC, Welch AJ *et al.* (2012) Polar and brown bear genomes reveal ancient admixture and demographic footprints of past climate change. *Proceedings of the National Academy of Sciences of the United States of America*, **109**, E2382– E2390.
- Miyagi R, Terai Y, Aibara M *et al.* (2012) Correlation between nuptial colors and visual sensitivities tuned by opsins leads to species richness in sympatric Lake Victoria cichlid fishes. *Molecular Biology and Evolution*, **29**, 3281–3296.
- Montanari SR, van Herwerden L, Pratchett MS, Hobbs J-PA, Fugedi A (2012) Reef fish hybridization: lessons learnt from butterflyfishes (genus *Chaetodon*). *Ecology and Evolution*, **2**, 310–328.
- Muschick M, Barluenga M, Salzburger W, Meyer A (2011) Adaptive phenotypic plasticity in the Midas cichlid fish pharyngeal jaw and its relevance in adaptive radiation. *BMC Evolutionary Biology*, **11**, 116.
- Musilová Z, Kalous L, Petrtýl M, Chaloupková P (2013) Cichlid fishes in the Angolan Headwaters Region: molecular evidence of the ichthyofaunal contact between the Cuanza and Okavango-Zambezi systems. *PLoS One*, **8**, e65047.
- Nagel L, Schluter D (1998) Body size, natural selection, and speciation in sticklebacks. *Evolution*, **52**, 209–218.

- Nagelkerke LAJ, Sibbing FA, Van Den Boogaart JGM, Lammens EHRR, Osse JWM (1994) The barbs (*Barbus* spp.) of Lake Tana: a forgotten species flock? *Environmental Biology of Fishes*, **39**, 1–22.
- Near TJ, Bossu CM, Bradburd GS et al. (2011) Phylogeny and temporal diversification of darters (Percidae: Etheostomatinae). Systematic Biology, 60, 565–595.
- Near TJ, Dornburg A, Eytan RI *et al.* (2013) Phylogeny and tempo of diversification in the superradiation of spiny-rayed fishes. *Proceedings of the National Academy of Sciences of the United States of America*, **101**, 12738–21743.
- Nelson JS (2006) *Fishes of the World*. John Wiley and Sons, Hoboken, New Jersey.
- Nielsen EE, Hemmer-Hansen J, Poulsen NA *et al.* (2009) Genomic signatures of local directional selection in a high gene flow marine organism; the Atlantic cod (*Gadus morhua*). BMC Evolutionary Biology, **9**, 276.
- Nosil P (2012) *Ecological Speciation*. Oxford University Press, Oxford, UK.
- Nosil P, Feder JL (2012) Genomic divergence during speciation: causes and consequences. *Philosophical transactions of the Royal Society of London. Series B, Biological Sciences*, **367**, 332–342.
- Nosil P, Funk DJ, Ortiz-Barrientos D (2009) Divergent selection and heterogeneous genomic divergence. *Molecular Ecology*, 18, 375–402.
- O'Farrell B, Dennis C, Benzie JA et al. (2012) Balancing selection on MHC class I in wild brown trout Salmo trutta. Journal of Fish Biology, 81, 1357–1374.
- Ohno S (1970) *Evolution by Gene Duplication* (ed. Unwin A). Springer-Verlag, New York, New York.
- Østbye K, Amundsen P, Bernatchez L et al. (2006) Parallel evolution of ecomorphological traits in the European whitefish *Coregonus lavaretus* (L.) species complex during postglacial times. *Molecular Ecology*, **15**, 3983–4001.
- Palumbi SR (2009) Speciation and the evolution of gamete recognition genes: pattern and process. *Heredity*, **102**, 66–76.
- Parnell NF, Streelman JT (2013) Genetic interactions controlling sex and color establish the potential for sexual conflict in Lake Malawi cichlid fishes. *Heredity*, **110**, 239–246.
- Pizon V, Cuny G, Bernardi G (1984) Nucleotide sequence organization in the very small genome of a tetraodontid fish, Arothron diadematus. European Journal of Biochemistry, 30, 25–30.
- Planes S, Doherty PJ (1997) Genetic relationships of the colour morphs of *Acanthochromis polyacanthus (Pomacentridae)* on the northern Great Barrier Reef. *Marine Biology*, **130**, 109–117.
- Planes S, Doherty PJ, Bernardi G (2001) Strong genetic divergence among populations of a marine fish with limited dispersal, *Acanthochromis polyacanthus*, within the Great Barrier Reef and the Coral Sea. *Evolution*, 55, 2263–2273.
- Plath M, Pfenninger M, Lerp H et al. (2013) Genetic differentiation and selection against migrants in evolutionarily replicated extreme environments. Evolution, 67, 2643–2661.
- Present TMC (1987) Genetic differentiation of disjunct Gulf of California and Pacific outer coast populations of *Hypsoblennius jenkinsi. Copeia*, **1987**, 1010–1024.
- Price T (2007) *Speciation in Birds*. Roberts & Company Publishers, Greenwood Village, Colorado.
- Puebla O (2009) Ecological speciation in marine v. freshwater fishes. Journal of Fish Biology, 75, 960–996.
- Puebla O, Bermingham E, Guichard F, Whiteman E (2007) Colour pattern as a single trait driving speciation in Hypoplec-

trus coral reef fishes? Proceedings of the Royal Society B Biological Sciences, London, **274**, 1265–1271.

- Puebla O, Bermingham E, Guichard F (2012) Pairing dynamics and the origin of species. *Proceedings of the Royal Society B Biological Sciences, London*, 279, 1085–1092.
- Puritz JB, Addison Ja, Toonen RJ (2012) Next-generation phylogeography: a targeted approach for multilocus sequencing of non-model organisms. *PLoS One*, 7, e34241.
- Rabosky DL, Slater GJ, Alfaro ME (2012) Clade age and species richness are decoupled across the eukaryotic tree of life. *PLoS Biology*, **10**, e1001381.
- Ramon ML, Lobel PS, Sorenson MD (2003) Lack of mitochondrial genetic structure in hamlets (*Hypoplectrus* spp.): recent speciation or ongoing hybridization? *Molecular Ecology*, **12**, 2975–2980.
- Ramon ML, Nelson PA, Martini E, Walsh WJ, Bernardi G (2008) Phylogeography, historical demography, and the role of post-settlement ecology in two Hawaiian damselfish species. *Marine Biology*, **153**, 1207–1217.
- Rands CM, Darling A, Fujita M et al. (2013) Insights into the evolution of Darwin's finches from comparative analysis of the *Geospiza magnirostris* genome sequence. BMC Genomics, 14, 95.
- Reisser CMO, Beldade R, Bernardi G (2009) Multiple paternity and competition in sympatric congeneric reef fishes, *Embiot*oca jacksoni and E. lateralis. Molecular Ecology, **18**, 1504–1510.
- Rice WR, Hostert EE (1993) Laboratory experiments on speciation: what have we learned in 40 years? (ed. Ridley M). *Evolution*, 47, 1637–1653.
- Richards RA (2010) *The Species Problem*. Cambridge University Press, Cambridge.
- Rieseberg LH (2001) Chromosomal rearrangements and speciation. Trends in Ecology & Evolution, 16, 351–358.
- Riginos C, Victor BC (2001) Larval spatial distributions and other early life-history characteristics predict genetic differentiation in eastern Pacific blennioid fishes. *Proceedings of the Royal Society B Biological Sciences, London*, **268**, 1931–1936.
- Rocha LA (2003) Patterns of distribution and processes of speciation in Brazilian reef fishes. *Journal of Biogeography*, 30, 1161–1171.
- Rocha LA, Bowen BW (2008) Speciation in coral-reef fishes. Journal of Fish Biology, **72**, 1101–1121.
- Rogers SM, Bernatchez L (2006) The genetic basis of intrinsic and extrinsic post-zygotic reproductive isolation jointly promoting speciation in the lake whitefish species complex (*Coregonus clupeaformis*). Journal of Evolutionary Biology, 19, 1979–1994.
- Rosenthal GG, Evans CS (1998) Female preference for swords in Xiphophorus helleri reflects a bias for large apparent size. Proceedings of the National Academy of Sciences of the United States of America, **95**, 4431–4436.
- Rundle HD, Schluter D (2004) Natural selection and ecological speciation in sticklebacks. In: *Adaptive Speciation* (eds Dieckman U, Doebeli M, Metz JAJ, Tautz D), pp. 192–209. Cambridge University Press, Cambridge, Massachusetts.
- Saenz-Agudelo P, Jones GP, Thorrold SR, Planes S (2009) Estimating connectivity in marine populations: an empirical evaluation of assignment tests and parentage analysis under different gene flow scenarios. *Molecular Ecology*, **18**, 1765–1776.
- Salzburger W, Baric S, Sturmbauer C (2002) Speciation via introgressive hybridization in East African cichlids? *Molecular Ecology*, 11, 619–625.

- Schinske JN, Bernardi G, Jacobs DK, Routman EJ (2010) Phylogeography of the diamond turbot (*Hypsopsetta guttulata*) across the Baja California Peninsula. *Marine Biology*, **157**, 123– 134.
- Schliewen UK, Tautz D, Paabo SV (1994) Sympatric speciation suggested by monophyly of crater lake cichlids. *Nature*, **368**, 629–632.
- Schliewen U, Rassmann K, Markmann M et al. (2001) Genetic and ecological divergence of a monophyletic cichlid species pair under fully sympatric conditions in Lake Ejagham, Cameroon. *Molecular Ecology*, **10**, 1471–1488.
- Schliewen UK, Kocher TD, McKaye KR, Seehausen O, Tautz D (2006) Evolutionary biology: evidence for sympatric speciation? *Nature*, 444, E12–E13; discussion E13.
- Schluter D (1993) Adaptive radiation in sticklebacks: size, shape, and habitat use efficiency. *Ecology*, **74**, 699–709.
- Schluter D (2000) *The Ecology of Adaptive Radiation*. Oxford University Press, Oxford, UK.
- Schluter D, McPhail JD (1992) Ecological character displacement and speciation in sticklebacks. *The American Naturalist*, 140, 85–108.
- Seeb JE, Carvalho G, Hauser L *et al.* (2011) Single-nucleotide polymorphism (SNP) discovery and applications of SNP genotyping in nonmodel organisms. *Molecular Ecology Resources*, **11**(Suppl 1), 1–8.
- Seehausen O (1997) Cichlid fish diversity threatened by eutrophication that curbs sexual selection. *Science*, **277**, 1808–1811.
- Seehausen O (2004) Hybridization and adaptive radiation. Trends in Ecology & Evolution, **19**, 198–207.
- Seehausen O, Terai Y, Magalhaes IS et al. (2008) Speciation through sensory drive in cichlid fish. Nature, 455, 620–626.
- Ser JR, Roberts RB, Kocher TD (2010) Multiple interacting loci control sex determination in Lake Malawi cichlid fish. *Evolution*, **64**, 486–501.
- Shulman MJ, Bermingham E (1995) Early life histories, ocean currents, and the population genetics of Caribbean reef fishes. *Evolution*, **49**, 897–910.
- Smadja CM, Butlin RK (2011) A framework for comparing processes of speciation in the presence of gene flow. *Molecular Ecology*, **512**, 3–5140.
- Steinke D, Hoegg S, Brinkmann H, Meyer A (2006) Three rounds (1R/2R/3R) of genome duplications and the evolution of the glycolytic pathway in vertebrates. *BMC Biology*, 4, 16.
- Stepien CA, Randall JE, Rosenblatt RH (1994) Genetic and Morphological divergence of a circumtropical complex of goatfishes: *Mulloidichthys vanicolensis*, *M. dentatus*, and, *M. martinicus. Pacific Science*, 48, 44–56.
- Storz JF (2005) Using genome scans of DNA polymorphism to infer adaptive population divergence. *Molecular Ecology*, 14, 671–688.
- Streelman JT, Albertson RC, Kocher TD (2003) Genome mapping of the orange blotch colour pattern in cichlid fishes. *Molecular Ecology*, **12**, 2465–2471.
- Stukenbrock EH, Jørgensen FG, Zala M et al. (2010) Whole-genome and chromosome evolution associated with host adaptation and speciation of the wheat pathogen Mycosphaerella graminicola. PLoS Genetics, 6, e1001189.
- Sturmbauer C, Meyer A (1992) Genetic divergence, speciation and morphological stasis in a lineage of African cichlid fishes. *Nature*, **358**, 578–581.

- Sturmbauer C, Husemann M, Danley PD (2011) Explosive speciation and adaptive radiation of East African cichlid fishes. In: *Biodiversity Hotspots* (eds Zachos FE, Habel JC), pp. 333– 362. Springer, Berlin, Heidelberg.
- Sullivan JP, Lavoué S, Hopkins CD (2002) Discovery and phylogenetic analysis of a riverine species flock of African electric fishes (*Mormyridae*: Teleostei). *Evolution*, 56, 597–616.
- Sun Y, Yu H, Zhang Q et al. (2010) Molecular characterization and expression pattern of two zona pellucida genes in halfsmooth tongue sole (*Cynoglossus semilaevis*). Comparative Biochemistry and Physiology Part B: Biochemistry and Molecular Biology, 155, 316–321.
- Swearer SE, Caselle JE, Lea DW, Warner RR (1999) Larval retention and recruitment in an island population of a coral-reef fish. *Nature*, **402**, 799–802.
- Taylor EB (1999) Species pairs of north temperate freshwater fishes: evolution, taxonomy, and conservation. *Reviews in Fish Biology and Fisheries*, **9**, 299–324.
- Taylor MS, Hellberg ME (2003) Genetic evidence for local retention of pelagic larvae in a Caribbean reef fish. *Science* (*New York, NY*), **299**, 107–109.
- Taylor MS, Hellberg ME (2005) Marine radiations at small geographic scales: speciation in neotropical reef gobies (*Elacati*nus). Evolution, 59, 374–385.
- Taylor MS, Hellberg ME (2006) Comparative phylogeography in a genus of coral reef fishes: biogeographic and genetic concordance in the Caribbean. *Molecular Ecology*, **15**, 695–707.
- Taylor JS, Braasch I, Frickey T, Meyer A, Van De Peer Y (2003) Genome duplication, a trait shared by 22,000 species of rayfinned fish. *Genome Research*, **13**, 382–390.
- Terai Y, Okada N (2011) Speciation of cichlid fishes by sensory drive. In: From Genes to Animal Behavior (eds Inoue-Murayama M, Kawamura S, Weiss A), pp. 311–328. Springer, Tokyo, Japan.
- Terai Y, Seehausen O, Sasaki T *et al.* (2006) Divergent selection on opsins drives incipient speciation in Lake Victoria cichlids. *PLoS Biology*, **4**, e433.
- Terry A, Bucciarelli G, Bernardi G (2000) Restricted gene flow and incipient speciation in disjunct Pacific Ocean and Sea of Cortez populations of a reef fish species, *Girella nigricans*. *Evolution*, **54**, 652–659.
- Tobler M, Palacios M, Chapman LJ *et al.* (2011) Evolution in extreme environments: replicated phenotypic differentiation in livebearing fish inhabiting sulfidic springs. *Evolution; International Journal of Organic Evolution*, **65**, 2213–2228.
- Turner TL, Hahn MW, Nuzhdin SV (2005) Genomic islands of speciation in Anopheles gambiae. PLoS Biology, 3, e285.
- Vacquier VD (1998) Evolution of gamete recognition proteins. *Science*, **281**, 1995–1998.
- Van Herwerden L, Doherty PJ (2006) Contrasting genetic structures across two hybrid zones of a tropical reef fish, Acanthochromis polyacanthus (Bleeker 1855). Journal of Evolutionary Biology, 19, 239–252.
- Vega GC, Wiens JJ (2012) Why are there so few fish in the sea? Proceedings of the Royal Society B Biological Sciences, London, 279, 2323–2329.
- Verheyen E, Salzburger W, Snoeks J, Meyer A (2003) Origin of the superflock of cichlid fishes from Lake Victoria, East Africa. Science (New York, NY), 300, 325–329.
- Wagner CE, McCune AR, Lovette IJ (2012) Recent speciation between sympatric Tanganyikan cichlid colour morphs. *Molecular Ecology*, 21, 3283–3292.

#### 5502 G. BERNARDI

- Wainwright PC, Smith WL, Price SA *et al.* (2012) The evolution of pharyngognathy: a phylogenetic and functional appraisal of the pharyngeal jaw key innovation in labroid fishes and beyond. *Systematic Biology*, **0**, 1–27.
- Waples RS (1987) A multispecies approach to the analysis of gene flow in marine shore fishes. *Evolution*, **41**, 385–400.
- Ward JL, Blum MJ, Walters DM *et al.* (2012) Discordant introgression in a rapidly expanding hybrid swarm. *Evolutionary Applications*, **5**, 380–392.
- Watanabe Y, Maekawa M (2013) R/G-band boundaries: genomic instability and human disease. *Clinica Chimica Acta*, 419C, 108–112.
- Weersing K, Toonen R (2009) Population genetics, larval dispersal, and connectivity in marine systems. *Marine Ecology Progress Series*, 393, 1–12.
- White C, Selkoe KA, Watson J et al. (2010) Ocean currents help explain population genetic structure Ocean currents help

explain population genetic structure. *Proceedings of the Royal* Society B Biological Sciences, London, **277**, 1685–1694.

- Woolston C (2013) "Living fossil" genome unlocked. Nature, 496, 283.
- Wright JJ (2011) Conservative coevolution of Müllerian mimicry in a group of rift lake catfish. *Evolution*, 65, 395–407.
- Wu C-I, Ting C-T (2004) Genes and speciation. Nature Reviews. Genetics, 5, 114–122.

G.B. is a professor at the University of California Santa Cruz. His interests include phylogeography, speciation and molecular ecology of fishes, particularly fishes lacking a pelagic larval phase